

## **PROJECT SUMMARY**

# SUDBURY

M. Musiol K. Wood, A. Bennett

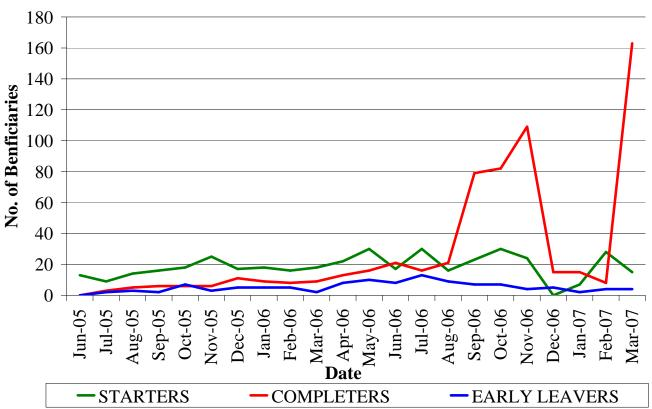












### Starters, Completers and Early Leavers Per Month

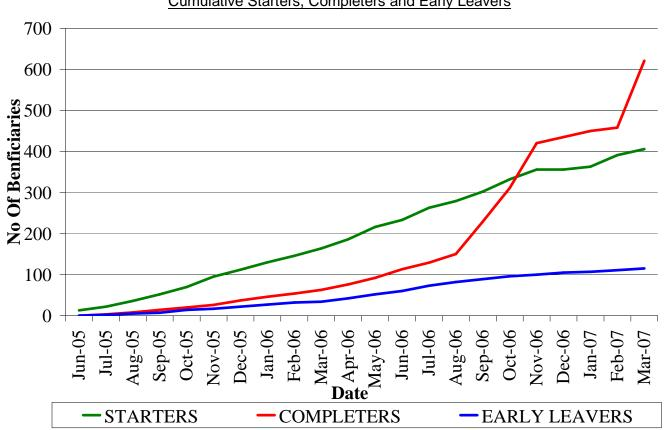
- o Most months, Sudbury started between 10 and 30 beneficiaries on the PS Plus 2 project.
- Up until the last 7 months of the project (project closure), no more than 21 beneficiaries were completing the PS Plus 2 project per month.

Research and Statistics Team PS Plus 17/10/08 Page 2 of 20









Cumulative Starters, Completers and Early Leavers

- Over 400 beneficiaries were started on PS Plus 2 in Sudbury. 0
- Approximately 740 beneficiaries finished in Sudbury 621 completed the project and 115 left the project early. 0

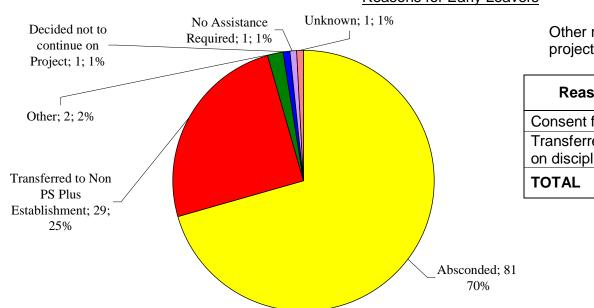
Research and Statistics Team PS Plus 17/10/08

Page 3 of 20









#### **Reasons for Early Leavers**

Other reasons given for beneficiaries leaving the project early:

Reason for leaving	No. of beneficiaries	
Consent form not updated	1	
Transferred to HMP Ranby on disciplinary charges	1	
TOTAL	2	

- Of the 115 beneficiaries who left the project early, 70% (81) absconded.
- o 25% (29) of the beneficiaries who left early transferred to a non PS Plus establishment.

Research and Statistics Team
PS Plus
17/10/08

Page 4 of 20







#### 50 45 40 **s** 35 30 25 20 20 15 10 5 0 3/2006 4/2006 5/2006 6/2006 7/2006 10/2006 11/2006 12/2006 8/2005 9/2005 12/2005 1/20062/2006 8/2006 9/2006 10/2005 11/2005 1/20072/2007 3/2007 Date

Non-Starters Per Month

Reasons for prisoner not being started:

Reason	No. of Beneficiaries
Does not require PS Plus services at this time	105
Does not meet required eligibility criteria	76
Transferred to non PS Plus establishment	40
Does not wish to be considered for PS Plus at this time	24
Transferred before assessment entered	3
Other	2
Does not require PS Plus Services at this time due to detoxing etc.	2

- Most months, less than 15 prisoners were seen and deemed unsuitable for the project. The number not started raised dramatically between August and December 2006.
- o In total, over 252 prisoners were not started on the PS Plus 2 project in Sudbury.
- 105 of the prisoners not started in Sudbury did not require PS Plus Services and 43 prisoners transferred before being started on the project (3 transferred before the assessment entered and 40 to a non-PS Plus establishment).

Research and Statistics Team PS Plus 17/10/08 Page 5 of 20







Ethnic Breakdown of pr Mixed Race, 2, 1% White Other, 11, 4% Asian or Asian British, 16, 6%	isoners not started	Nationality of	Prisoners Not Started
		Nationality	No. of beneficiaries
		United Kingdom	222
	White - British,	Unknown	17
Black British, 32, _/	140, 56%	Other	4
13%		Ghana	3
	F	Irish Republic	3
		Jamaica	3
Unknown, 51, 20%		TOTAL	252

- The majority of the prisoners not started on the PS Plus project were White-British (56%) and from United Kingdom (88%).
- The ethnic origin for 1 in 5 and the nationality of 7% of the prisoners not started was unknown.
- Ethnic minorities account for 24% (61 prisoners) of the prisoners not started.

Research and Statistics Team
PS Plus
17/10/08

Page 6 of 20

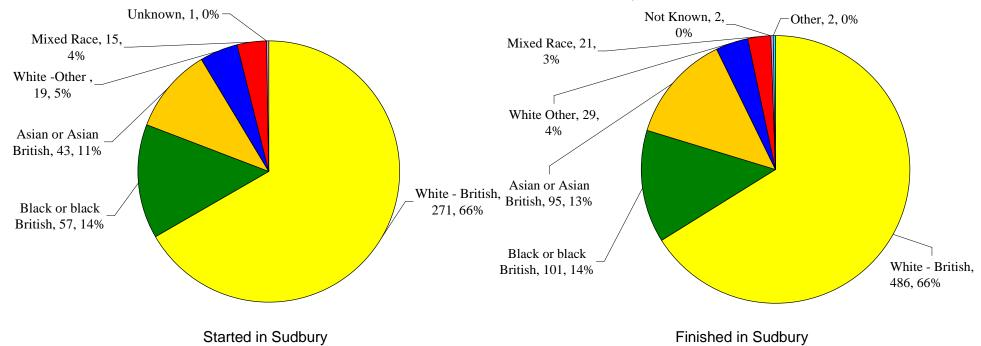






#### Beneficiaries Started On PS Plus

#### Ethnic Breakdown of Beneficiaries in Sudbury



- 66% (271) of the beneficiaries who started and 66% (486) of the beneficiaries who finished in Sudbury were White-British.
- 34% (134) of the beneficiaries who started and 34% (246) of the beneficiaries who finished in Sudbury were from ethnic minorities.

Research and Statistics Team
PS Plus
17/10/08

Page 7 of 20







#### Nationality Breakdown of Beneficiaries in Sudbury

#### Starting in Sudbury

Nationality	No. of beneficiaries
United Kingdom	377
Other	7
Britain	6
Jamaica	6
Unknown	4
Irish Republic	3
Pakistan	3
TOTAL	406

Nationality	No. of beneficiaries
United Kingdom	676
Britain	20
Unknown	14
Other	10
Jamaica	6
Pakistan	4
England	3
Irish Republic	3
TOTAL	736

Finishing in Sudbury

• 94% (383) of the beneficiaries who started in Sudbury stated that their nationality is United Kingdom or British.

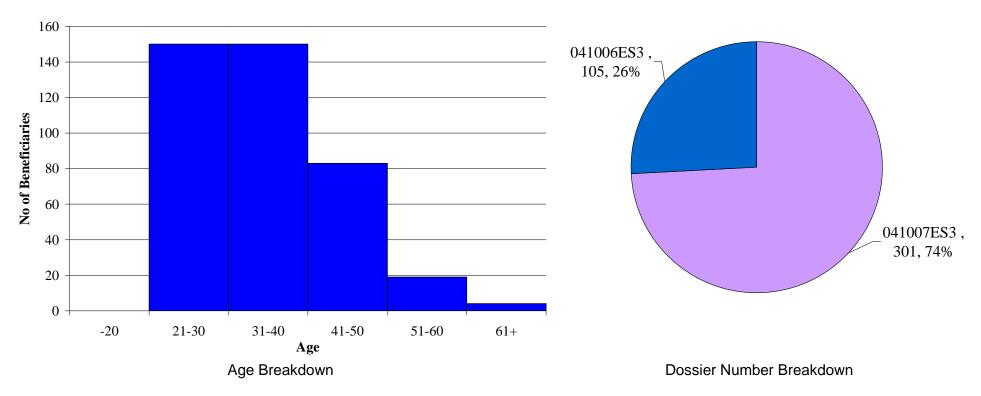
- o 95% (699) of the beneficiaries who finished in Sudbury stated that their nationality is United Kingdom, British or English.
- The nationality of four of the beneficiaries started in Sudbury and 14 of the beneficiaries that finished in Sudbury is unknown.







Age and Dossier Number of Beneficiaries on Starting PS Plus 2

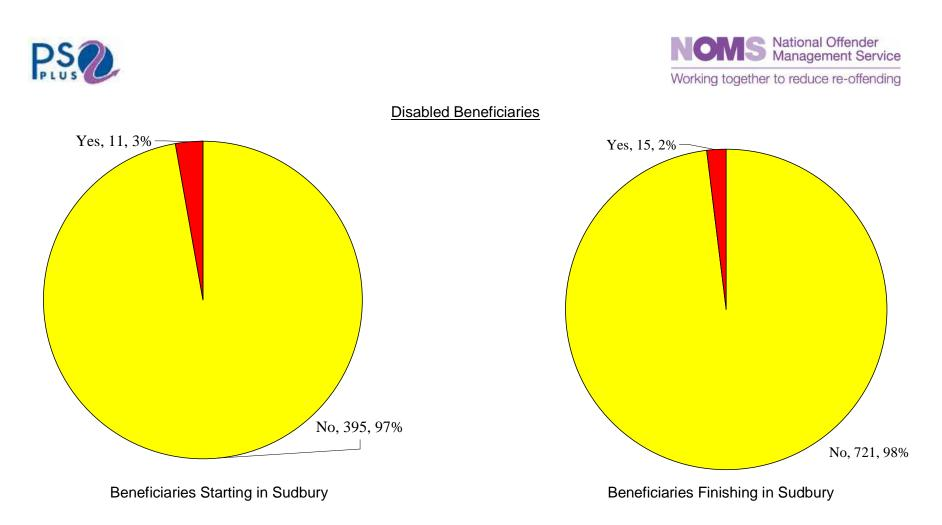


The average (mean) age of the beneficiaries started in Sudbury is 35 years. The average (mode) age group is equally 21 – 30 years old and 31-40 years old.

o 74% (301) of the beneficiaries are in the ESF Group 041007ES3 (male beneficiaries aged 28 and over).

Research and Statistics Team PS Plus 17/10/08 Page 9 of 20





- o 3% (11) of the beneficiaries who started in Sudbury were classified as being disabled.
- 2% (15) of the beneficiaries who finished in Sudbury were classified as being disabled.

Research and Statistics Team
PS Plus
17/10/08

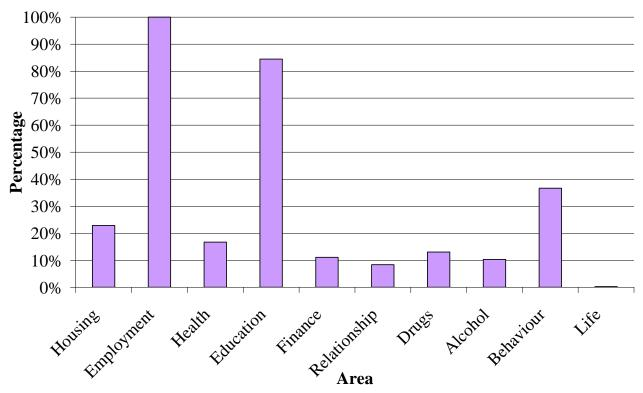
Page 10 of 20







#### Needs of the Beneficiaries Started in Sudbury



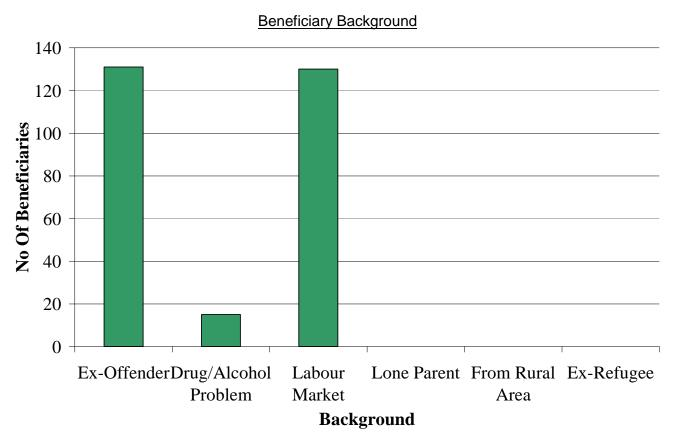
- o All of the beneficiaries who started in Sudbury needed help with employment.
- Over 80% of the beneficiaries who started in Sudbury needed help with education.
- Over 30% of the beneficiaries who started in Sudbury needed help with behaviour issues.

Research and Statistics Team PS Plus 17/10/08 Page 11 of 20









- o Over 120 of the beneficiaries who started in Sudbury were ex-offenders and on the labour market.
- o Less than 20 of the beneficiaries who started in Sudbury had a drug or alcohol problem.

Research and Statistics Team
PS Plus
17/10/08

Page 12 of 20



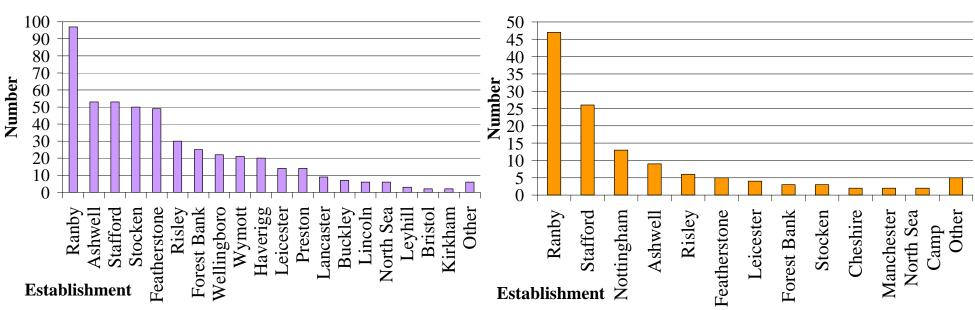




#### Transfers from other PS Plus Establishments

#### Transfers into Sudbury

Transfers from Sudbury



- 489 beneficiaries have transferred into Sudbury 62% transferred to Sudbury from Ranby, Ashwell, Stafford, Stocken and Featherstone
- 127 beneficiaries have transferred from Sudbury 68% transferred from Sudbury to Ranby, Stafford and Nottingham.

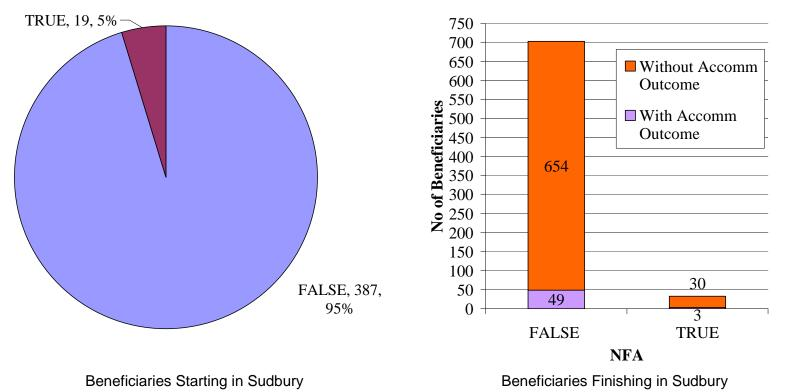
Research and Statistics Team PS Plus 17/10/08 Page 13 of 20







#### Beneficiaries that have No Fixed Abode



o 5% (19) of the beneficiaries started in Sudbury were classed as having no fixed abode on starting the project.

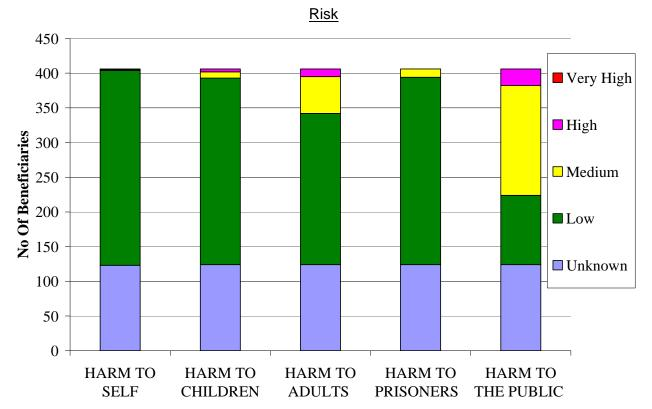
• 33 beneficiaries were classed as having no fixed abode on finishing the project. Of these, 3 had an accommodation outcome secured.

Research and Statistics Team PS Plus 17/10/08 Page 14 of 20









- For over 120 beneficiaries, the level of risk of harm is unknown.
- Where risk is known, the majority of the beneficiaries are low risk prisoners towards themselves, children, adults, prisoners, and medium risk towards the public.

Research and Statistics Team PS Plus 17/10/08 Page 15 of 20







#### Soft Outcomes Gained

Soft Outcome	No. of beneficiaries	Soft Outcome	No. of beneficiaries
CV Assisted	125	Work Experience In Custody	4
Accessed Beneficiary Fund	58	CV Written on Own	3
IAG Assistance	57	Fresh Start Interview	3
Non-NVQs Gained While In Prison	33	Job Club	3
Advice On Disclosure	22	Job Interview	3
Progress To Work Programme	15	New Deal Interview	3
Attended ECDL	13	Progress To Work Interview	3
NVQs Gained While In Prison	11	FE College Interview	2
Rent Arrears Addressed	5	Temporary Accommodation	2
Fresh Start Programme	4	Other Programme	1
Other Motivational Programme	4	TOTAL	374

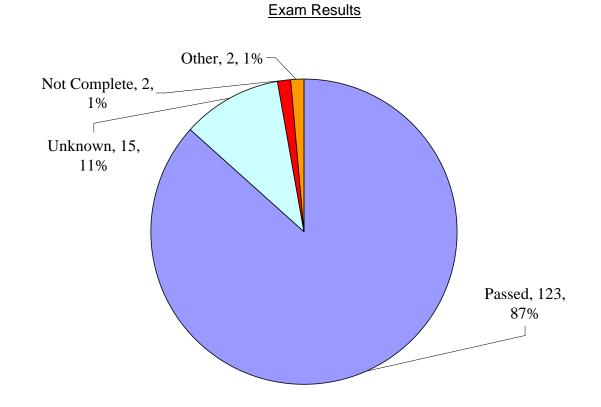
o 374 soft outcomes were gained by Sudbury beneficiaries.

- 125 beneficiaries gained assistance writing a CV.
- o 58 beneficiaries utilised the Beneficiary Access Fund.
- Beneficiaries in Sudbury attended 14 interviews Further Education, Fresh Start, Progress to Work, Job and New Deal interviews.









- o 87% (123) of the exams taken were passed.
- No exams were failed and just two were incomplete on finishing the project.

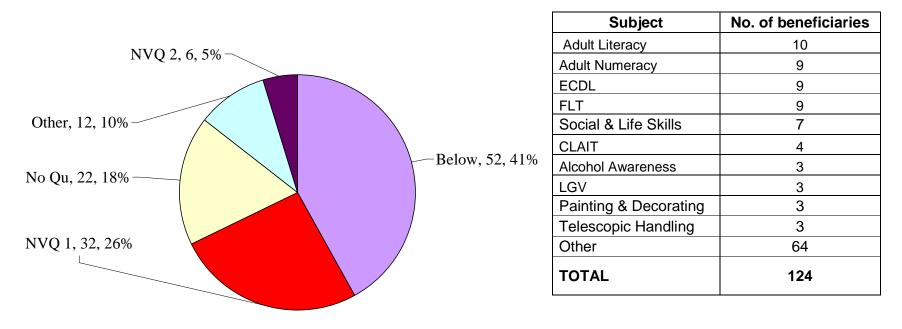
Research and Statistics Team PS Plus 17/10/08 Page 17 of 20







#### NVQ Equivalence for Passed Subjects



- $\circ~$  38 NVQ levels 1 and 2 have been gained by beneficiaries in Sudbury.
- o 19 adult literacy and numeracy courses have been passed by beneficiaries in Sudbury.

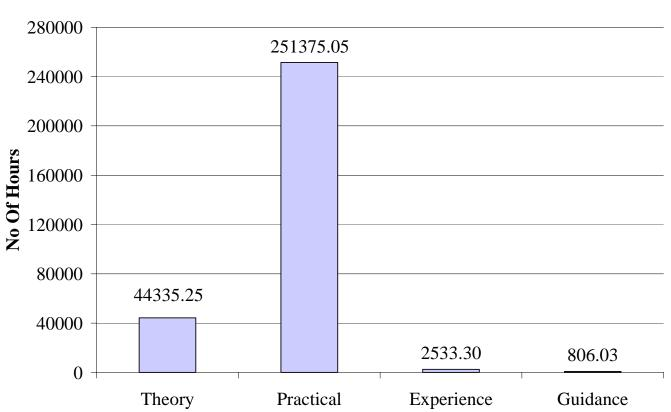
Research and Statistics Team
PS Plus
17/10/08

Page 18 of 20









Timesheet Hours

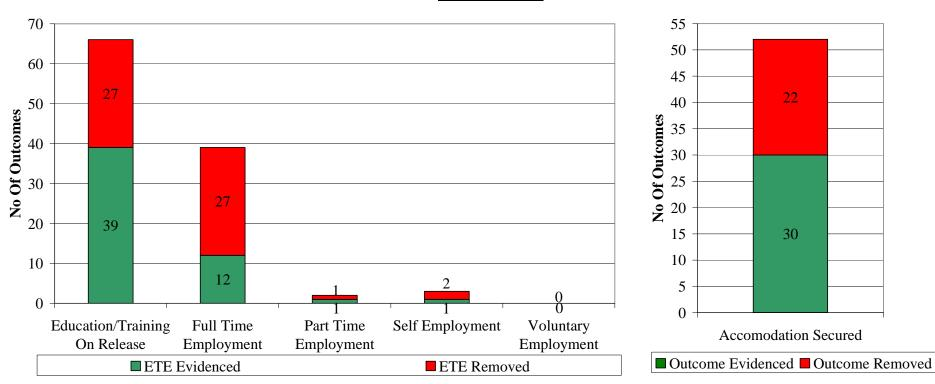
- o 299,050 hours were collected from PS Plus beneficiaries.
- $\circ$  251,375 (84%) of the hours collected were for practical activities.

Research and Statistics Team PS Plus 17/10/08 Page 19 of 20









Hard Outcomes

- 110 hard education, training and employment (ETE) outcomes have been recorded at Sudbury with evidence for 53 of these outcomes (48% evidence for outcome rate).
- o 52 hard accommodation outcomes have been recorded with evidence for 30 outcomes (58% evidence for outcome rate).

Research and Statistics Team PS Plus 17/10/08 Page 20 of 20

